

# V250 Series 3 ¼" Frame Depth Double Hung/Single Hung

# **V250 SERIES DOUBLE HUNG/SINGLE HUNG**

## **FEATURES**

### **♦ Commercial Framing System**

- 3 ¼" main frame
- 0.060" wall thickness of frame, 0.070" wall thickness of sash

# **♦** Enhanced Design

Mitered and welded corners

#### ♦ Glazing

• ¾" insulated glass

#### ♦ Hardware

• Block and tackle balancers

#### ♦ Screen

 Roll form aluminum screen frame with BetterVue<sup>™</sup> mesh with WaterShed<sup>®</sup> technology

#### **♦** Colors

• White or Sandstone vinyl (interior/exterior)

# **BENEFITS**

- ♦ The capacity to match exterior colors for unique project facades
- ♦ The ability to facilitate large sizes for taller and wider window openings

#### PERFORMANCE

 Structural & Thermal (test reports or thermal simulations available upon request)

Double Hung	Single Hung
36" x 84"	36" x 84"
LC-35	
52.5	52.5
<0.30	
5.25	5.25
0.23-0.33	0.23-0.34
0.12-0.50	0.13-0.51
	Hung 36" x 84"  LC 52.5  <(  5.25  0.23-0.33

 $Double Hung\ Window\ Operating\ Force:\ 17\ lbf\ (Initiate\ motion),\ 20\ lbf\ (Maintain\ motion),\ 44\ lbf\ (Latches)$   $Single\ Hung\ Window\ Operating\ Force:\ 15\ lbf\ (Initiate\ motion),\ 18\ lbf\ (Maintain\ montion),\ 3\ lbf\ (Latches)$ 

Our products are tested to the standards of and certified by some of the foremost organizations in the fenestration







## **OPTIONS**

### **Available Configurations**

- Double Hung
- Single Hung
- Geometric shapes

#### **♦** Muntin Choices

• Internal or simulated divided lites available

#### **♦ Limited travel Hardware**

**◊** Nailing Fin

#### **♦** Screen

- Roll form aluminum screen frame with aluminum wire mesh
- Roll form aluminum screen frame with sunscreen mesh
- Roll form aluminum screen frame with stainless steel 0.009" thickness mesh

#### **♦** Glazing

- Multiple Low-E and argon glazing choices
- Triple glazing (Energy TG)
- Capillary tubes
- Wide variety of glazing, tinting and thickness options

## **◊** Panning & Trim Choices

• Wide variety of panning, receptor and trim available

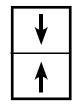
## **♦** Mulling

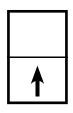
• Wide variety of structural mulls

#### **♦** Colors

- High-performance Textured Black laminate (interior/ exterior)
- High-performance Textured Black laminate (exterior only with White vinyl or Textured Black laminate interior)
- High-performance Textured Dark Bronze laminate (exterior only with White vinyl interior)
- Twelve painted exterior colors (with White or Sandstone vinyl interior)
- Unlimited custom painted exterior colors



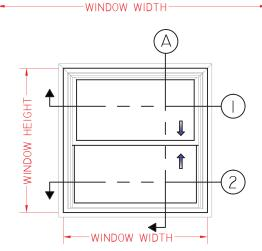




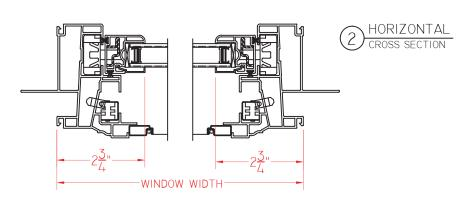
# V250 Series 3 ¼" Frame Depth Double Hung/Single Hung

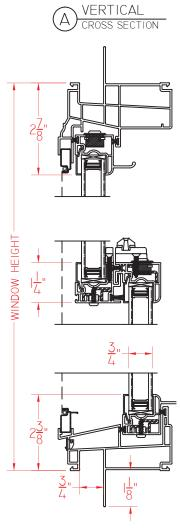
# **V250 DOUBLE HUNG**





ELEVATION SCALE 1/2" = 1'-0"





SCALE 1:3

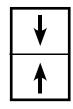
Our products are tested to the standards of and certified by some of the foremost organizations in the fenestration industry.

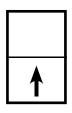












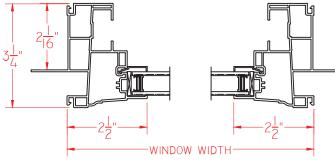
# **V250 Series** 3 1/4" Frame Depth **Double Hung/Single Hung**

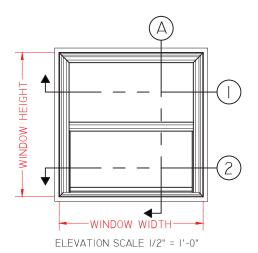
# **V250 SINGLE HUNG**

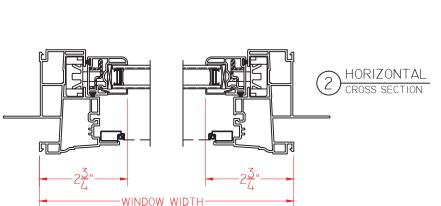
This document contains confidential and proprietary information intended for the private use of Quaker. © 2016 Quaker Window Products Co., INC. All rights reserved.

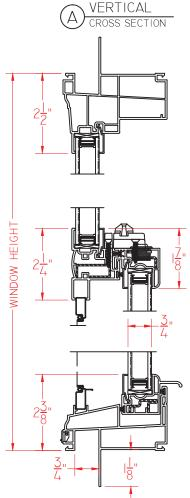
Quaker reserves the right to change any/all designs without notice. Due to periodic re-certification require-











SCALE 1:3

Our products are tested to the standards of and certified by some of the foremost organizations in the fenestration





